ANIMAL FARM - PROPAGANDA PROJECT

Agenda:

- ★ Database Review
- ★ NoodleTools Citations
- ★ NoodleTools Annotated Bibliography

Learning Goals:

- 1. We will use databases and sources in the library to research propaganda strategies and examples in order to utilize these strategies and examples in our own projects.
- 2. We will cite our sources and construct annotated bibliographies correctly using NoodleTools and OWL Purdue.



Finding Sources and Resources

Livonia MHS Library



Audiobooks

Databases

Catalog

Finding Sources and Resources



Britannica High School



Britannica Middle



EBSCOhost



Explora Secondary



Gale Databases



Gale Ebooks



Gale in Context: Middle School



Gale: Opposing Viewpoints



New York Times



Noodle Tools



PebbleGo Health



Salem Ebooks



Middle School Projects

Ancient Greece G6

Adopt an Element G7

Colonies Project G7

Take Action G8

High School Projects

Infectious Disease - Anatomy

Global 0

English 10 - Propaganda Project 2021-2022

English 11

English 12

Searching for Sources in Databases



What are some key words you can use for your search?

Databases

You are required to use at least three credible sources for your annotated bibliography. One must be from one of the library databases. The two below will give you a good start, but you are allowed to use any of the library databases that you find helpful.



World History in Context



Gale: Opposing Viewpoints

- Propaganda
- Indoctrination
- Media Bias
- Disinformation
- Yellow Journalism

Password: hemlock

Citations with NoodleTools



What is a citation?

A formatted way to share with your reader where your evidence came from.

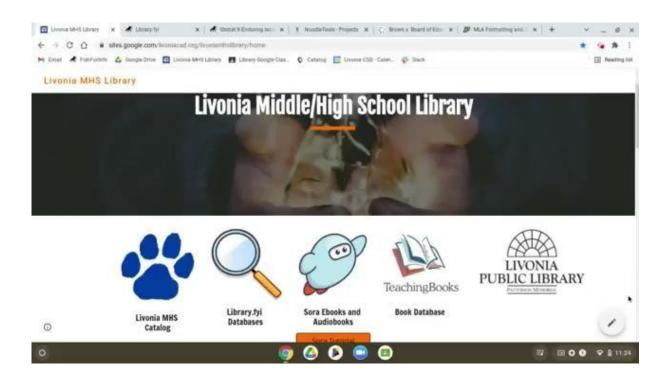
Why do I need to cite my sources?

- ★ To give credit to the author(s) for the work he/she/they produced (avoid plagiarism)
- ★ To allow your readers to fact-check your work
- ★ To provide information to your readers to find your source and read it themselves
- ★ To make your work more credible

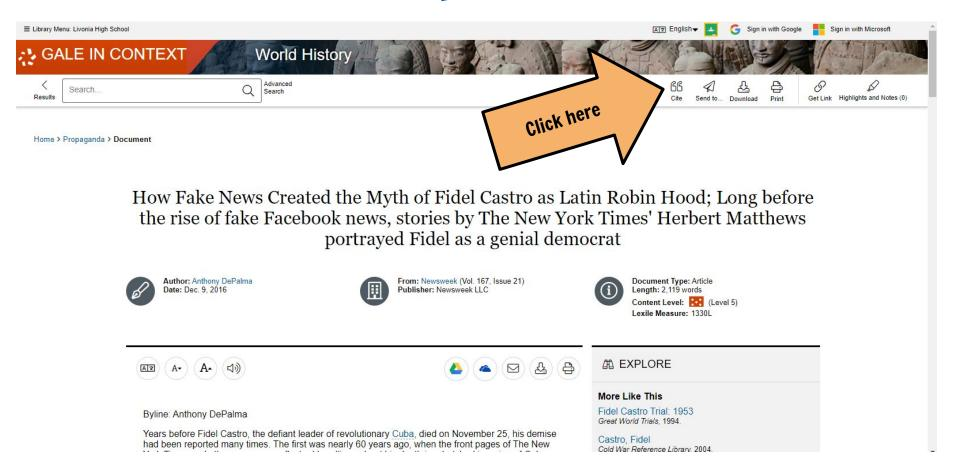
How do I cite my sources?

→ Using MLA formatting with NoodleTools and Owl Purdue Writing Lab guidance

Watch this video for a review of NoodleTools



How to Import Citations



How to Import Citations

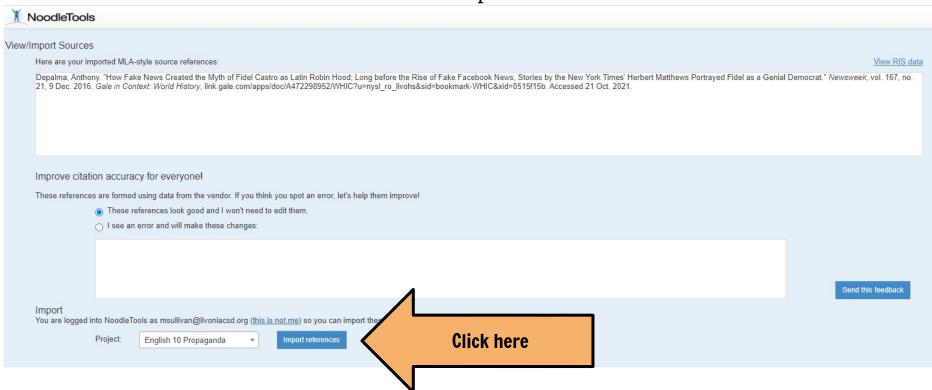
Note: Make sure NoodleTools is open in another tab, and you are signed, in before this step.

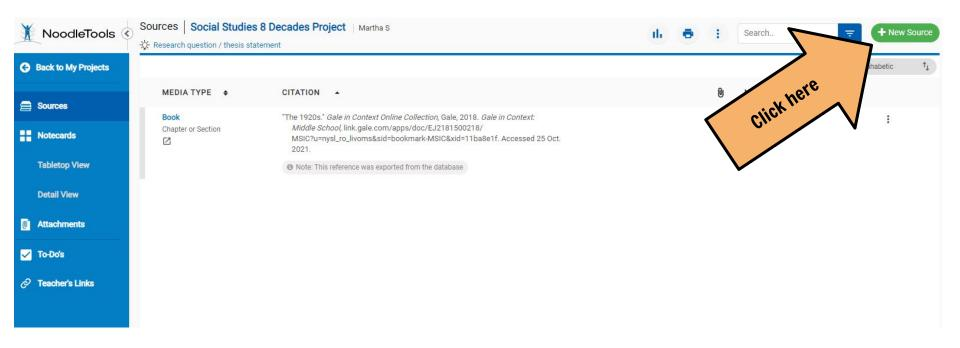


How to Import Citations

Note: Make sure the citation formatting is correct (check OWL Purdue).

Then click on "Import References."





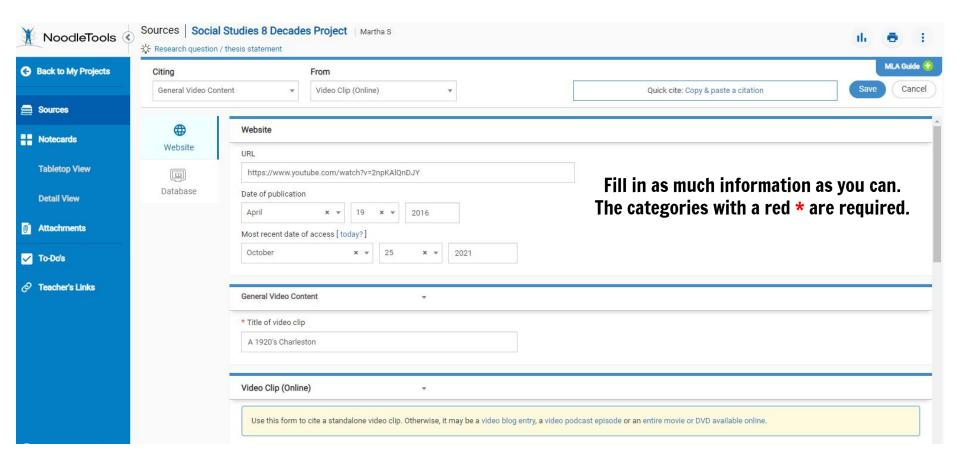
Decide which category your source fits into and click on it

udies 6	P. Dooadoo Projec	ot I send of						
sis stat	Create new cita	tion					×	•
	Where is it?							
	Database	Website	Print or in-hand	Viewed/heard live	File, app, e-book	Other ▼		
		Cli	ick the option above that d	escribes how you accessed th	is source.			(
	Electronic/Online		Nonperio	dicals	Unpublished			
	Periodicals Audio, Video, Images				Legal and Go	Legal and Government Sources		
	MSIC?u=nysi_ 2021.	ro_livoms&sia	-pookmark-MSIC&XIQ=	TIDa8e II. Accessed 25 (JCt.			

ial Studie

Decide which category your source fits into and click on it

Database	Website	Print or in-hand	Viewed/heard live	File, app, e-book	Other ▼	
What is it?						
Blog		Report (Technica	il/Research)	Historical Work in an Archive		
Electronic Mailing List		Reprinted Article		Interview		
E-Mail		Advertisement or Commercial		Letter or Memo		
Microblog (Tweet, Status Update)		Audio Clip (Online)		Review		
Software		Audio Podcast		Unpublished Paper or Data		
Web Forum (Message Board)		Cartoon or Comic	Cartoon or Comic Strip			
Web Page		Chart, Table, Infographic (Born Digital)		Government Publication		
Wiki		Film or Video Rec	Film or Video Recording			
Conference Proceedings		Lecture, Speech	Lecture, Speech or Reading		ng/Testimony	
Journal		Map or Chart (Bo	Map or Chart (Born Digital)		ent	
Magazine		Map or Chart, Pu	Map or Chart, Published or in an Archive			
Newsletter		Musical Score or	Musical Score or Libretto			
Newspaper		Photo or Illustrat	Photo or Illustration		/Testimony	
Reprinted Article		Photo or Image (Photo or Image (Born Digital)		ate	
Anthology/Collection		Radio Program	Radio Program			
Bible		Sound Recording	Sound Recording (CD, Record, etc.)		oclamation	
Book		Television Progra	Television Program			
Conference Proceedings		Video Clip (Online	Video Clip (Online)		ıt	
Pamphlet or Brochure		Video Podcast	Video Podcast			
Press Release		Work of Visual A	Work of Visual Art			
Reference Source		Conference Proc	eedings			
Religious Work		Dissertation or T	Dissertation or Thesis			
Electronic/Online		Nonperior	dicals	Unpublished		
Periodicals			Audio, Video, Images		overnment Sources	



Annotated Bibliography

Annotations for each citation of at least 100 words describing the way in which your group plans on or did use the source for your project.

Some questions you could ask yourself during this evaluation:

- ★ How did this source contribute to your understanding of propaganda and its influence throughout history?
- ★ How did this source inspire the creation of your own images and text?
- ★ How did you use this information to help persuade your audience?

Format Correctly

Times New Roman, size 12, double-spaced

Citation at the top in MLA format

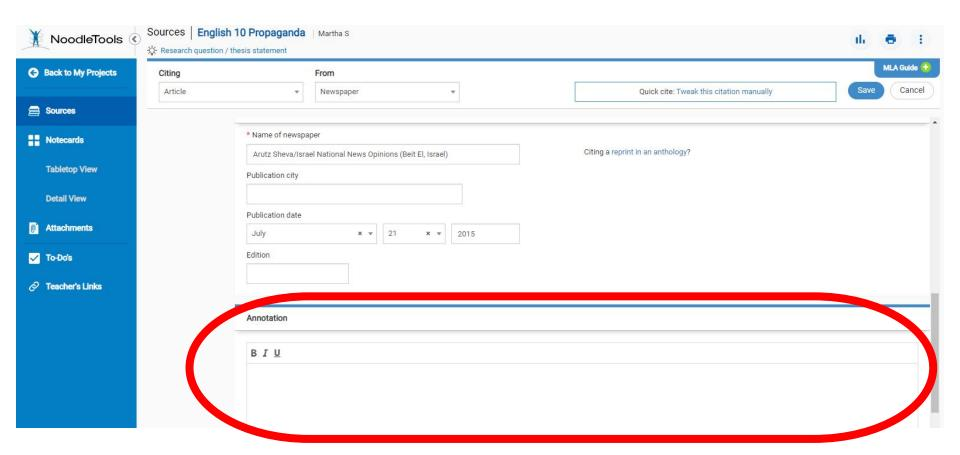
Annotation in paragraph form, but *not indented*.

Do **NOT** use personal pronouns in formal writing.

Ex: This article further explains the definition of propaganda by providing historical examples that show true persuasive techniques.

NOT: This article helped **me** to understand the definition of propaganda by providing...

Annotated Bibliography in NoodleTools



How to Create Your Works Cited

Once you have your source list and annotations completed, export it to Google Docs so you can paste it into your Sli Click here Sources | Social Studies 8 Decades Project | Martha S 🦹 NoodleTools 🔇 + New Source ıl. Research question / thesis statement Print/Export to Word Back to My Projects Alphabetic Print/Export as RTF Print/Export to Google Docs MEDIA TYPE ◆ CITATION -NOTECARDS Sources Preview as Web Page (HTML) 00 New Book "The 1920s." Gale in Context Online Collection, Gale, 2018. Gale in Context: Formatting Options... Middle School, link.gale.com/apps/doc/EJ2181500218/ Chapter or Section -- Notecards MSIC?u=nvsl ro livoms&sid=bookmark-MSIC&xid=11ba8e1f, Accessed 25 Oct. 2021 **Tabletop View** Note: This reference was exported from the database Video Clip (Online) "A 1920's Charleston." YouTube, 19 Apr. 2016, www.youtube.com/ 00 New **Detail View** watch?v=2npKAlOnDJY, Accessed 25 Oct. 2021. General Video Content Attachments 00 New Journal Starobin, Paul, "WELCOME to THE 1940 U.S. PRESIDENTIAL ELECTION.," World War II. vol. 33, no. 1, June 2018, pp. 36-45. History Reference Center, Article ✓ To-Do's search.ebscohost.com/login.aspx?direct=true&db=khh&AN=128935258. Accessed June 2018. Teacher's Links Note: This reference was exported from the database